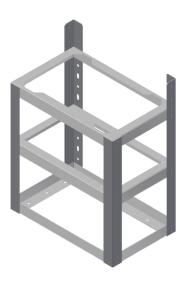
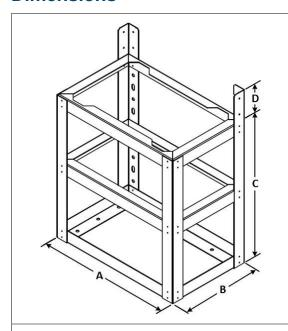


Description

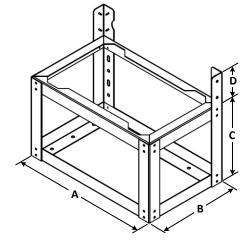
The aluminum SKE4 floor stand is designed to support the weight of the humidifier cabinet and can be mounted to the floor and/or wall, in order to secure the humidifier in place.



Dimensions



Dimensions (inch) [mm]						
Model	Α	В	С	D		
SKE4-N02 to N06	19.6	12.7	24	5		
[SKE4-E05]	[497]	[324]	[610]	[127]		
SKE4-N10 to N30	22.4	13.9	24	5		
[SKE4-E10 to E40]	[570]	[353]	[610]	[127]		
SKE4-N20L to N60	33.4	13.9	24	5		
[SKE4-E50 to E80]	[849]	[353]	[610]	[127]		
SKE4-N30X & N40X, N70 to N100 ISKE-E90 to E1201	33.3 [845]	23.1 [586]	24 [610]	10 [254]		

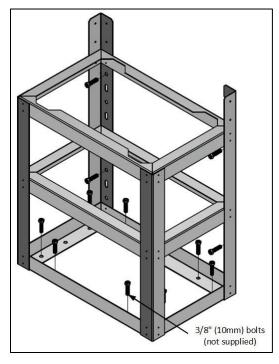


Dimensions (inch) [mm]						
Model	Α	В	С	D		
SKE4-N10 to N30 [SKE4-E10 to E40]	22.6 [572]	13.9 [353]	13 [330]	5 [127]		
SKE4-N20L to N60 [SKE4-E50 to E80]	33.6 [852]	13.9 [353]	13 [330]	5 [127]		
SKE4-N30X & N40X, N70 to N100 [SKE-E90 to E120]	33.3 [845]	23.1 [586]	13 [330]	10 [254]		



Installation Steps

1. Fix the stand to the floor and/or wall using 3/8" (10mm) bolts and washers (not supplied). It is recommended that a minimum of 4 bolts and washers are used in order to secure the stand to either the floor or wall. When securing the stand to both the floor and the wall, a minimum of 8 bolts and washers must be used.



2. Mount the humidifier cabinet onto the stand and secure it using 8x 5/8" (16mm) self-tapping screws (supplied).

